# 

Interim Report 1-9/2023

Heikki Vuorenmaa – President and CEO Tuomas Mäkipeska – CFO 🤍 yitgroup.com

KOSKIKESKUS

RATIN

P

6

-

### Disclaimer

This presentation has been prepared by, and the information contained herein (unless otherwise indicated) has been provided by YIT Corporation (the "Company"). By attending the meeting or event where this presentation is made, or by reading the presentation slides, you agree to be bound by the following limitations. This presentation is being furnished to you solely for your information on a confidential basis and may not be reproduced, redistributed or passed on, in whole or in part, to any other person.

This presentation does not constitute or form part of and should not be construed as, an offer to sell, or the solicitation or invitation of any offer to buy, acquire or subscribe for, securities of the Company or any of its subsidiaries in any jurisdiction or an inducement to enter into investment activity. No part of this presentation, nor the fact of its distribution, should form the basis of, or be relied on in connection with, any contract or commitment or investments decision whatsoever. The information contained in this presentation has not been independently verified. No representation, warranty or undertaking, expressed or implied, is made as to, and no reliance should be placed on, the fairness, accuracy, completeness or correctness of the information or the opinions contained herein. Neither the Company nor any of its respective affiliates, advisors or representation or its contents or otherwise) for any loss however arising from any use of this presentation or its contents or otherwise arising in connection with the presentation. Each person must rely on their own examination and analysis of the Company and the transactions discussed in this presentation, including the merits and risks involved.

This presentation includes "forward-looking statements". These statements contain the words "anticipate", "will", "believe", "intend", "estimate", "expect" and words of similar meaning. All statements other than statements of historical facts included in this presentation, including, without limitation, those regarding the Company's financial position, business strategy, plans and objectives of management for future operations, are forward-looking statements. Such forward-looking statements involve known and unknown risks, uncertainties and other important factors that could cause the actual results, performance or achievements of the Company to be materially different from future results, performance or achievements expressed or implied by such forward-looking statements. Such forward-looking statements are based on numerous assumptions regarding the Company's present and future business strategies and the environment in which the Company will operate in the future. These forward-looking statements speak only as at the date of this presentation. The Company expressly disclaims any obligation or undertaking to disseminate any updates or revisions to ny forward-looking statements on syou that forward-looking statements are not guarantees of future performance and that its actual financial position, business strategy, plans and objectives of management for future operations may differ materially from those made in or suggested by the forward-looking statements contained in this presentation. In addition, even if the Company si financial position, business strategy, plans and objectives of management for future operations may differ materially from those made in or suggested by the forward-looking statements contained in this presentation. In addition, even if the Company so the results, business strategy, plans and objectives of management for future operations, business are events, contained in this presentation. In addition, even if the Company so the person undertakes any obligation to review or confirm or to

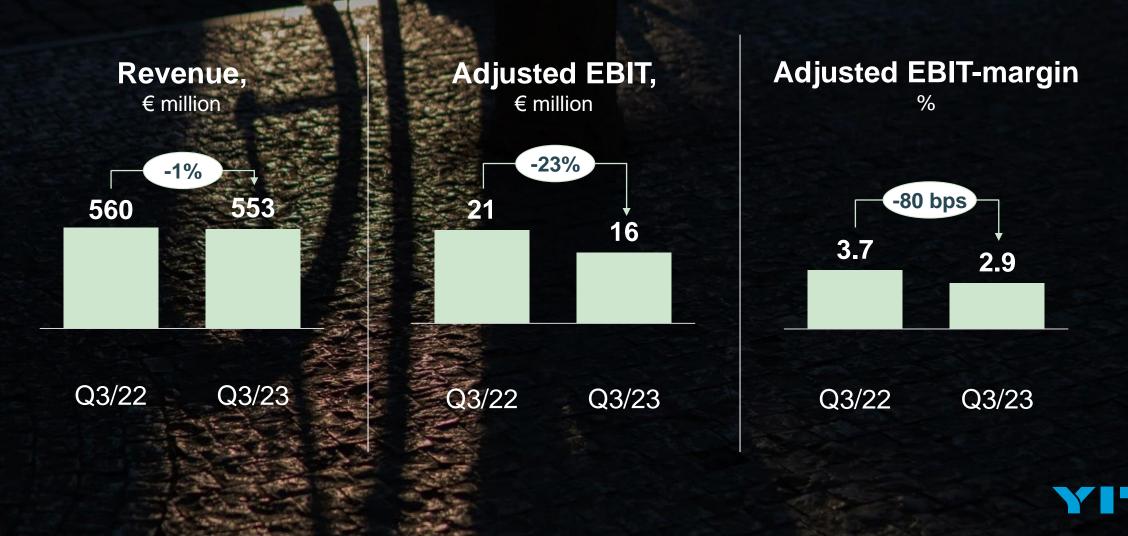
# Q3 – cash flow improved significantly; net debt remained stable during the quarter

Positive development continued in Housing CEE, low consumer sales in Finland Profit improved in the Infrastructure and Business Premises segments Significant progress in robust cost management and capital efficiency measures taken

## Q3 was another step forward for YIT

- Supported by the actions taken to improve net working capital efficiency, operating cash flow for the quarter improved significantly from the comparison period.
- Transformation progressing ahead of schedule and with lower than anticipated costs.
- With the actions taken by the end of the third quarter, YIT will gain annualised inflation-adjusted run-rate cost savings of EUR 20 million by the end of 2024. In addition, we are expecting to achieve a significant amount of project-related efficiency gains.
- Good progress in capital release program with 400M€ potential\*, several discussions ongoing.
- Important part of the transformation is enhancing the competences of the personnel in project management capabilities and productivity. After the launch of the program, over 1,200 participants have joined training sessions on lean construction, contract management, procurement and profitability management.

# Adjusted operating profit amounted to EUR 16 million in Q3



5

# Finnish housing demand continued slow; supported by the contracting segments

**Business Premises** 

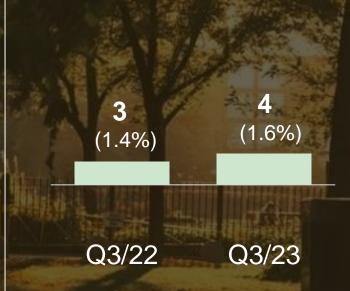
Revenue increased, supported

by the sale of Maistraatinportti.

### Housing


Healthy demand in CEE, with consumer sales increasing y-o-y.

# 17 (7.2%) 10 (4.6%) Q3/22 Q3/23



### Infrastructure


Adj. EBIT in Finland €3 million (4.1%); Sweden €-1 million (-9.0%)



Adj. EBIT, € million



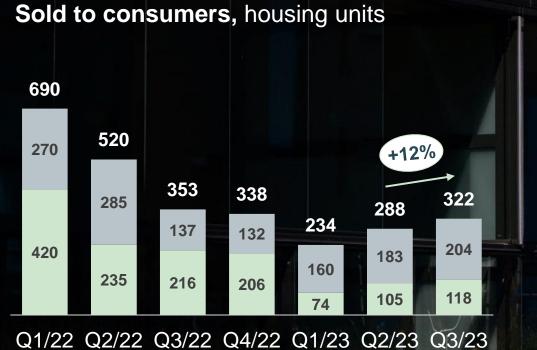
## Housing: Healthy demand in CEE offsetting low consumer sales in Finland



Profitability impacted by lower apartment sales in Finland, partly offset by increasing sales in CEE

- 108 new start-ups during Q3, of which 32 in Finland and 76 In CEE
- Despite the increased number of unsold apartments, the construction cost will burden the cash flow significantly less in the coming quarters as major part of the consumer apartments under construction will be completed in the last quarter of the year.
- The portfolio of unsold completed apartments are located in attractive housing areas and consist of an attractive mix of different sized apartments.

# Consumer apartment sales in CEE increased 49% y-o-y

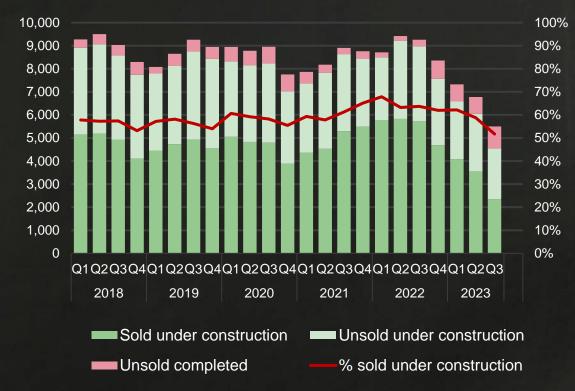


■ Finland ■ Central Eastern Europe

- Consumer sales in Finland increased +12% and in CEE +11% compared to Q2
- Second consecutive quarter for the segment with improved sales
- During the quarter, sales improved in Poland, the Czech Republic and Latvia

# The increase of the capital tied up to apartments will slow down

### Total number of apartments under construction and unsold, housing units



- Total number of apartments under construction was 4,553 (8,976)
- The number of unsold completed apartments increased from previous quarter to 948 (Q2/2023: 730)
- Sales rate of apartments under construction at 52% (R24M: 62%), reflecting lower portion of investor sales

## Q4 completions will take place in the CEE

Estimated completions of consumer apartments under construction, housing units






# Portfolio of unsold completed apartments is well-balanced in terms of location and size

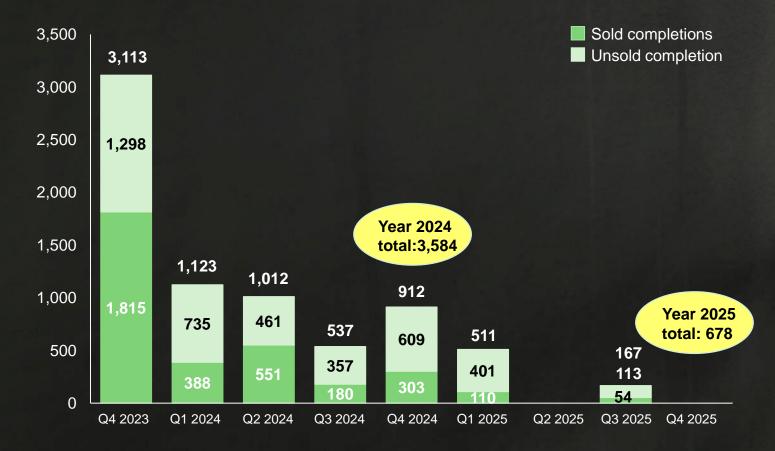
Sales status of completed housing projects with unsold apartments in Finland by region

Size distribution of the unsold completed apartments in Finland



# Finnish housing market completions outlook Q4 2023 – Q4 2025

Number of self-developed housing unit completions in the Finnish market by quarter



Source: Project list from STH Group 4/2023, company websites

 Industry is balancing out followed by a clear drop in supply

- Implications to overall construction industry volumes
- Could lead to supply shortages and consequently price increases
- YIT's estimated market share ~30% in Q3/23.



Source: Federation of Real Estate Agency

## Business Premises: Revenue and profit improved

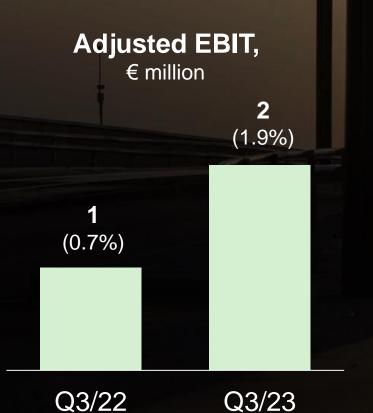
# Adjusted EBIT, € million (1.6%) 3 (1.4%)

Q3/23

Q3/22

- Revenue increased supported by the sale on Maistraatinportti office property
- Higher construction material prices weighed on margins in fixed price projects started before the surge in price inflation
- Order book remained stable in the quarter

## Infrastructure: Stable order book, improved profitability



- Underlying performance stable, supported by enhanced project management
- Low-margin legacy projects continued to weigh on profitability in Sweden
- Good accomplishments in alliance projects – the newest the Pirkkala-Linnainmaa tramway alliance



Market environment remained stable; housing market in Finland expected to continue to be weak

	Housing market	Real estate market	Infra- structure market
Finland			
Baltic countries			
Central Eastern Europe			
Sweden			

Q3 market environment

Good

Normal

Weak

roving 📄 Stable

Short-term market outlook

Weakening

## Q3 in numbers

Order book amounted to €3,391 million (Q2/23: 3,540) Adjusted EBIT decreased to €16 million (21) Operating cash flow after investments amounted to €-3 million (-149)

Net debt amounted to €820 million (590) (Q2/23: 819)

# Stable order books in Business Premises and Infrastructure during Q3

#### Order book, € million



- Stable order intake in Business
  Premises and Infrastructure
- Order book in Business Premises includes EUR 332 million of service periods for life-cycle projects
- Order book in Housing impacted by lower apartment start-ups



## Profitability burdened by housing market headwinds in Finland

Adjusted EBIT bridge per segment, € million



18

# Cash flow supported by actions to improve capital efficiency

Operating cash flow after investments, € million

Capital employed, € million



1,626 1,636 1,632 1,444 1,443

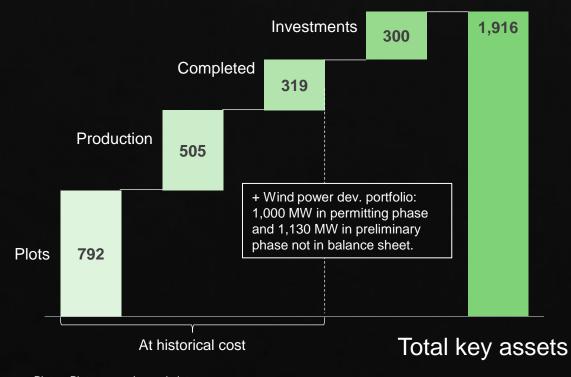
### Q3/22 Q4/22 Q1/23 Q2/23 Q3/23

Q3/22 Q4/22 Q1/23 Q2/23 Q3/23



## Net debt remained stable during the quarter

## Distribution of key assets in balance sheet, € million



## Distribution of interest-bearing debt, € million

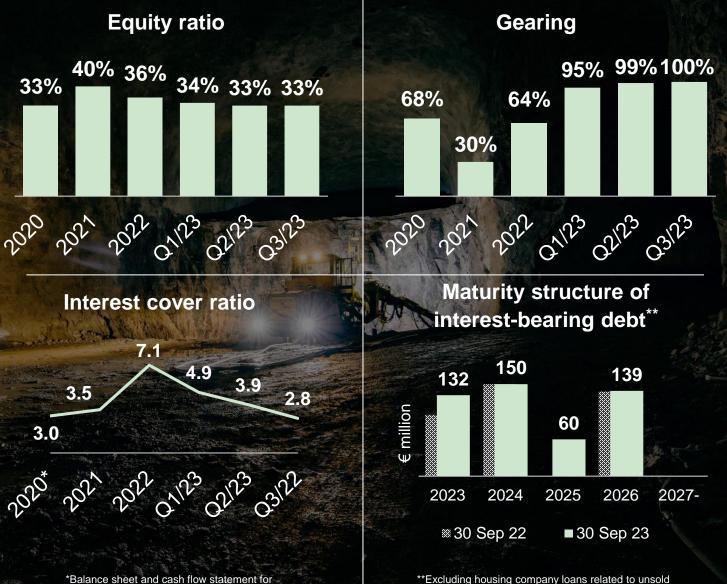


The hybrid bond, €100 million, is recorded as part of equity under IFRS and therefore excluded from this paragraph.

Plots = Plot reserve; Leased plot reserve

Production = Work in progress; Raw materials and consumables; Leased plots, WIP; Advance payments; Other Completed = Completed apartments and real estate; Leased plots, completed apartments and real estate Investments = Equity investments; Investments in associated companies and joint ventures

Gearing at 100%; measures ongoing to manage maturity structure



apartments, €270 million and lease liabilities, €225

this paragraph.

million. The hybrid bond, €100 million, is recorded as

part of equity under IFRS and therefore excluded from

comparative periods were not restated for the sale of Russian businesses in 2022. For Interest cover ratio, comparative periods before 2021 were not restated.

2023 Group adjusted operating profit is expected to be lower than in 2022, but at least **EUR 50 million** 

(2022: EUR 110 million)

The housing market recovery in Central Eastern Europe is expected to further continue. In Finland, the market is expected to continue to be weak in the fourth quarter. In Business Premises and Infrastructure, the underlying operational performance is expected to improve, but lowmargin legacy projects will still affect Infrastructure's performance.

YIT's performance will be supported by the increased efficiencies from the transformation program launched on 10 February 2023.

Developments in housing markets may have an impact on the outlook. Rising interest rates may have a negative impact on the fair value of investments. Delayed apartment completions could lead to the postponement of revenue and profit from one quarter or a year to another.

# Actions to improve the financial position are starting to have an effect

Our underlying asset base is strong

Several ongoing actions to improve the capital efficiency

Cash flow improvements are on a good track and the net debt has stabilised



# Navigating through the current cycle with clear focus

Robust cost management and capital efficiency measures Serving customers with market-leading capabilities Evaluating risks and opportunities arising from the market

### Additional information

YIT Investor Relations investorrelations@yit.fi

Essi Nikitin VP, Investor Relations +358 50 581 1455 essi.nikitin@yit.fi YIT's Financial Statements Bulletin 2023 will be published on Friday,

9 Feb

Follow YIT IR on Twitter:

twitter.com/ YITInvestors



## Appendices

I. Key figures

II. Housing sales and start-ups

### I. Key figures

€ million	7-9/23	7-9/22	1-12/22
Revenue	553	560	2,403
Operating profit	13	16	102
Operating profit, %	2.4	2.9	4.2
Adjusted operating profit	16	21	110
Adjusted operating profit margin, %	2.9	3.7	4.6
Result before taxes	1	11	74
Result for the period, continuing operations	1	7	63
Result for the period, including discontinued operations	1	7	-375
Earnings per share, continuing operations, EUR	0.00	0.03	0.28
Operating cash flow after investments	-3	-149	-281
Net interest-bearing debt	820	590	569
Gearing ratio, %	100	69	64
Equity ratio, %	33	36	36
Return on capital employed, % (ROCE, rolling 12 months)	4.4	8.1	8.4
Order book	3,391	4,089	3,702
Combined lost time injury frequency (cLTIF, rolling 12 months)	13.2	12.5	13.3
Customer satisfaction rate (NPS)	51	48	49

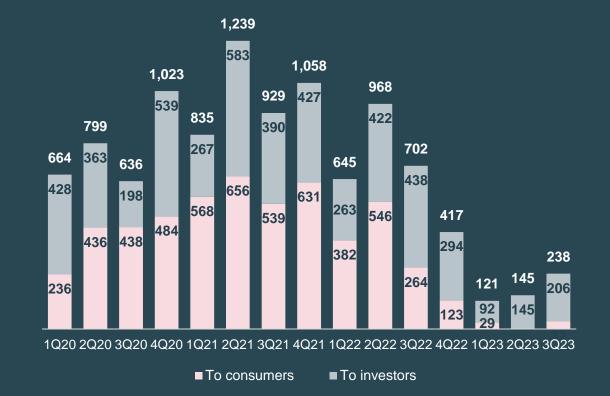
### The Housing segment in Finland II. Sales and start-ups Q1/2020-Q3/2023

#### SOLD APARTMENTS, units





\*Q1/2023 "To investors" figure includes 144 units initially started for consumers from a bundle deal. \*Q2/2023 "To investors" figure includes 190 units initially started for consumers from a bundle deal.



### The Housing segment in Central Eastern Europe II. Sales and start-ups Q1/2020-Q3/2023

#### SOLD APARTMENTS, units

**APARTMENT START-UPS, units** 





\* 135 units initially started for consumers in Q3/2022, were later sold to investors. The figures have been adjusted so that the units sold to investors appear under "Started for investors".

### Follow us on

twitter.com/ YITInvestors in linkedin.com/ company/yit



1111